
## **Electrical engineering for Wendelstein 7-X planned with WSCAD**




The Max Planck Institute for Plasma Physics (IPP) is one of the largest centers for fusion research in Europe. In December 2015, the scientific operation of the Wendelstein 7-X fusion experiment was started at the Greifswald site. On February 3, 2016, Chancellor Angela Merkel personally pressed the Start button to initiate the first ignition of the hydrogen plasma. The entire electrical engineering for this was planned by researchers with the E-CAD software from WSCAD.

The goal of the plasma research in Greifswald is to replicate the energy production of the sun on earth by generating energy from the fusion of atomic nuclei. Wendelstein 7-X (W7-X) is the largest fusion device of the stellarator type and a key experiment in international fusion research. It is intended to demonstrate the suitability of this particular type of plant for power gen-

eration. The core of the system consists of 50 non-planar and 20 planar superconducting magnetic coils, which induce a magnetic field that confines the hydrogen plasma heated to 100 million degrees. In its form, the whole work of art is somewhat reminiscent of an oversized donut. Ten megawatts of power are needed for the ignition, and a current of 18,500 amperes flows through the coils. To make this possible, the

The core of the plasma system resembles an oversized donut








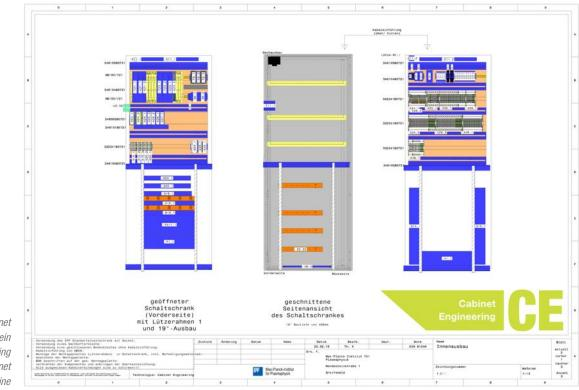
Man-sized tube of the plasma vessel in which the plasma is eventually formed

coils are cooled down to less than four degrees Kelvin, close to absolute zero. Just the helium plant needed for this involves almost unimaginable dimensions. The first successful plasma test was preceded by several years of planning and construction work for the plant. The entire electrical engineering planning and documentation for this was performed by the Max Planck engineers right from the beginning by using the E-CAD solution from WSCAD. "This means that we essentially participated in almost all the development stages of WSCAD and were frequently provided with new functions", says Jörg Schacht,

2

Head of the CoDa (Control and Data Acquisition) Group. "Today, we use the WSCAD SUITE disciplines of Electrical Engineering for circuit diagrams, Cabinet Engineering for cabinet layouts and Fluid Engineering for pneumatic and fluid plans. We essentially had to plan for all actuators and sensors, including the data acquisition, a variety of control systems, the entire infrastructure and various diagnostic components". For example, for the construction of the data acquisition and control of laser diagnostics interferometry - a diagnostic system to determine the plasma density. A laser beam is passed through the plasma and changes its properties, depending on the plasma density . The technical group CoDa first receives a requirements specifications document. In it, the requesting department specifies the precise characteristics for data acquisition and for controlling the W7-X component to be built, including all subcomponents that must be installed in the project. All other subcomponents are defined by the respective planners. The requirements specifications and the preliminary planning for electrical engineering then serve as the basis for creating the technical specification document for the control and data acquisition for the project. In the electrical engineering planning, the requirements of the technical specifications are implemented, and the required circuit diagrams are created. This, in turn, serves as the basis for planning the cabinet layouts. The actual cabinet construction occurs partly in the IPP itself, but is mostly awarded externally through public tenders. Some of the suppliers also work with WSCAD - an added advantage, since they get the original WSCAD plans after the winning bid and can immediately continue working on this basis. For all others, the materials, cable and connection lists are exported from the WSCAD software and handed over. The electrical plans contain all the information for the subsequent wiring of the electrical cabinets, power supplies, measuring points or actuators. The fluid plans for compressed air-driven com-

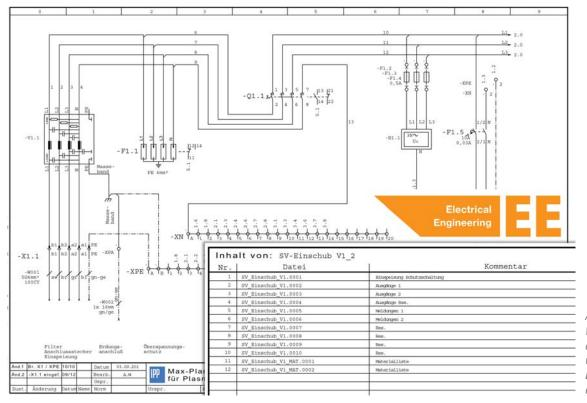




One of the many cabinet layouts for the Wendelstein 7-X fusion experiment using the WSCAD SUITE Cabinet Engineering discipline

ponents likewise come from an external service provider, who also works with the WSCAD software. This has the advantage that the supplied plans can be immediately linked to the symbols used in the respective schematics and cabinet layouts. For projects of this magnitude and such a long duration, milestones such as the commissioning of individual components are always among the highlights. For example, the commissioning of further diagnostics. To answer all scientific questions relating to an operational power plant in the future, there will be many more experiments with the W7-X. This will be accompanied by the further expansion of the plant and the job of planning with WSCAD.

"Over the years WSCAD software has been a great help in engineering and documentation", explains Jörg Schacht. "It is good and easy to use and the foundation for our entire electrical engineering and cabinet engineering."

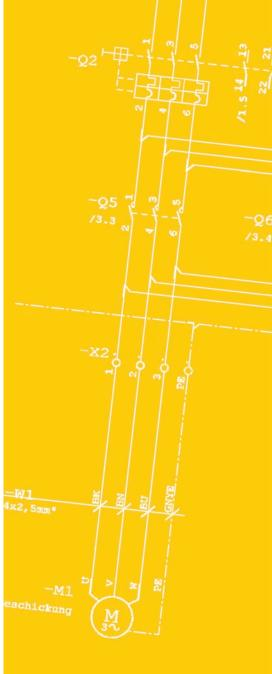


All electrical plans for the Wendelstein 7-X fusion experiment were created with the WSCAD SUITE Electrical Engineering discipline. The integrative approach of the modular and scalable WSCAD SUITE enables cross-disciplinary and continuous planning and documentation of electrical equipment, machinery and building automation. All symbols are located centrally in an extensive database included with the software, and individual or projectrelated data pools are also possible. Over one million symbols and part data from more than 125 manufacturers are available at wscaduniverse.com in both the WSCAD and Eplan formats under the web address with the same name. The use and provision of the product data is free for users and the manufacturers of parts and equipment. The coil of a valve in the fluid plan is the same as in the circuit diagram or the cabinet configuration. At the touch of a button, the WSCAD software creates comprehensive documentation that is fully compliant with directives and standards, including individual checklists and acceptance protocols. With a simple click on a symbol in the intelligent PDFs. installers and service technicians on site can easily switch from the fluid plan to the schematics and to the cabinet. No additional viewers are required. Thanks to open interfaces, the integration with enterprise PDM / PLM and ERP systems is easily achieved and all data generated with the WSCAD SUITE are available for the production of wires and cable bundles, label printing, mounting plates and cabinet doors on NC machining centers. Macros and macro variants in all disciplines speed up the design process, and



One of the many cabinets, engineered using the WSCAD SUITE Cabinet Engineering discipline

the Project Wizard generates complete plans across multiple plan pages as if guided by a magic hand. Furthermore, by using the Automation interface (Al), several WSCAD-independent product configurators can be used to make the WSCAD software automatically generate plans and documentation while running in the background.



WSCAD electronic GmbH, headquartered in Bergkirchen near Munich, offers enterprises and professionals fast and reliable E-CAD solutions with an outstanding price-performance ratio for the entire electrical engineering design and documentation. The modular and scalable WSCAD SUITE provides users from the fields of electrical engineering, cabinet engineering, P&ID, fluid technology, building automation and electrical installation with an integrated set of all the tools that are needed for the planning, design and development of electrical plants and equipment.

Standardization, reuse, and automation significantly accelerate engineering and design time, while also ensuring higher quality. With over 1.1 million parts from more than 125 manufacturers, wscaduniverse.com is by far the largest E-CAD data library of symbols and manufactured parts on the market and the only one that supports both WSCAD and EPLAN\* users alike. The use and provision of data is free for users and the manufacturers of parts and equipment. Additional services from the WSCAD Global Business Services such as engineering and migration checkup, workflow integration, consulting, training or the digitizing and importing of paper documentation and third-party E-CAD formats round off the product range.

WSCAD is part of the Buhl group, an owner-managed software manufacturer in Germany, with more than 700 employees. The staff at the Bergkirchen and Würselen sites (in North Rhine-Westphalia) as well as an international dealer network serve 35,000 customers from all over the world.

\* This brand is owned by third parties that have no association with WSCAD electronic GmbH

Articel published in the German magazine IEE, Hütig Verlag issue #4/April 2016 Author: Thomas Walker www.walkerbretting.com

## WS**CAD** electronic GmbH Dieselstraße 4 85232 Bergkirchen

Tel.: +49 (0) 8131 3627-0 Fax: +49 (0) 8131 3627-50

E-Mail: info@wscad.com www.wscad.com